

























# Features

- · Constant Voltage + Constant Current mode output
- Metal housing with class | design
- · Built-in active PFC function
- IP67 / IP65 rating for indoor or outdoor installations
- · Function options: output adjustable via potentiometer; 3 in 1 dimming; Timer dimming
- Typical lifetime > 62000 hours
- 7 years warranty

# Applications

- · LED street lighting
- LED high-bay lighting
- Parking space lighting
- · LED fishing lamp
- · LED greenhouse lighting
- Type "HL" for use in Class I, Division 2 hazardous (Classified) location.

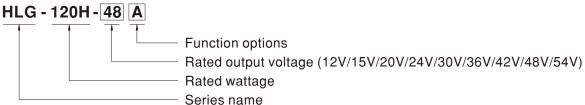
#### GTIN CODE

MW Search: https://www.meanwell.com/serviceGTIN.aspx

# Description

HLG-120H series is a 120W AC/DC LED driver featuring the dual mode constant voltage and constant current output. HLG-120H operates from 90 ~ 305VAC and offers models with different rated voltage ranging between 12V and 54V. Thanks to the high efficiency up to 93.5%, with the fanless design, the entire series is able to operate for -40°C ~ +80°C case temperature under free air convection. The design of metal housing and IP67/IP65 ingress protection level allows this series to fit both indoor and outdoor applications. HLG-120H is equipped with various function options, such as dimming methodologies, so as to provide the optimal design flexibility for LED lighting system.

# Model Encoding



Туре	IP Level	Function	Note
Blank	IP67	Io and Vo fixed	In Stock
Α	IP65	Io and Vo adjustable through built-in potentiometer	In Stock
В	IP67	3 in 1 dimming function (1~10VDC, 10V PWM signal and resistance)	In Stock
AB	IP65	Io and Vo adjustable through built-in potentiometer & 3 in 1 dimming function (1~10Vdc, 10V PWM signal and resistance)	In Stock
D	IP67	Timer dimming function, contact MEAN WELL for details(safety pending).	By request



#### **SPECIFICATION**

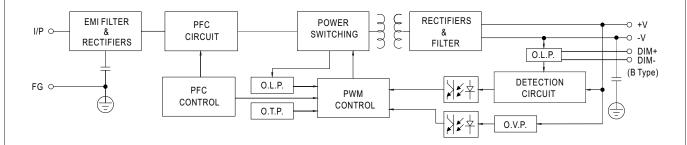
MODEL		HLG-120H-12	HLG-120H-15	HLG-120H-20	HLG-120H-24	HLG-120H-30	HLG-120H-36	HLG-120H-42	HLG-120H-48	HLG-120H-54
	DC VOLTAGE	12V	15V	20V	24V	30V	36V	42V	48V	54V
ОИТРИТ	CONSTANT CURRENT REGION Note.4		7.5 ~ 15V	10 ~ 20V	12 ~ 24V	15 ~ 30V	18 ~ 36V	21 ~ 42V	24 ~ 48V	27 ~ 54V
	RATED CURRENT	10A	8A	6A	5A	4A	3.4A	2.9A	2.5A	2.3A
	RATED POWER	120W	120W	120W	120W	120W	122.4W	121.8W	120W	124.2W
	RIPPLE & NOISE (max.) Note.2		150mVp-p	150mVp-p	150mVp-p	200mVp-p	200mVp-p	200mVp-p	200mVp-p	200mVp-p
	THIT LE GROIDE (Max.) Note.2	Adjustable for A/AB-Type only (via built-in potentiometer)								
	VOLTAGE ADJ. RANGE	10.8 ~ 13.5 V   13.5 ~ 17 V   17 ~ 22 V   22 ~ 27 V   27 ~ 33 V   33 ~ 40 V   38 ~ 46 V   43 ~ 53 V   49 ~ 58 V								
		Adjustable for A/AB-Type only (via built-in potentiometer)								
	CURRENT ADJ. RANGE	5 ~ 10A	4 ~ 8A	3 ~ 6A	2.5 ~ 5A	2 ~ 4A	1.7 ~ 3.4A	1.4 ~ 2.9A	1.2 ~ 2.5A	1.1 ~ 2.3A
	VOLTAGE TOLERANCE Note.3		±2.0%	±1.0%	±1.0%	±1.0%	±1.0%	±1.0%	±1.0%	±1.0%
	LINE REGULATION	±0.5%	±0.5%	±0.5%	±0.5%	±0.5%	±0.5%	±0.5%	±0.5%	±0.5%
-	LOAD REGULATION	±2.0%	±1.5%	±0.5%	±0.5%	±0.5%	±0.5%	±0.5%	±0.5%	±0.5%
		1200ms,50m		00ms,50ms/2		_ = 0.070	- 0.0 /0			
ļ	HOLD UP TIME (Typ.)			001110,001110/2	00 1710					
-	11025 01 111112 (1)p./	12ms / 115VAC, 230VAC 90 ~ 305VAC 127 ~ 431VDC								
	VOLTAGE RANGE Note.5	(Please refer to "STATIC CHARACTERISTIC" section)								
	FREQUENCY RANGE	47 ~ 63Hz								
	- REGUERO FRANCE	PF≥0.98/115VAC, PF≥0.95/230VAC, PF≥0.93/277VAC @ full load								
	POWER FACTOR (Typ.)	(Please refer to "POWER FACTOR (PF) CHARACTERISTIC" section)								
		THD<20% (@ load≥50% / 115VAC,230VAC; @ load≥75% / 277VAC)								
	TOTAL HARMONIC DISTORTION	(@ load ≤ 50% (@ load ≤ 50% / 115 VAC, 230 VAC; @ load ≤ 75% / 277 VAC)								
NPUT	EFFICIENCY (Typ.)	92%	92%	93%	93%	93%	93%	93%	93.5%	93.5%
	AC CURRENT (Typ.)	1.4A / 115VA			.55A / 277VAC	0070	0070	0070	00.070	00.070
	INRUSH CURRENT (Typ.)	COLD START 60A(twidth=375 $\mu$ s measured at 50% Ipeak) at 230VAC; Per NEMA 410								
	MAX. No. of PSUs on 16A CIRCUIT BREAKER	5 units (circuit breaker of type B) / 9 units (circuit breaker of type C) at 230VAC								
	LEAKAGE CURRENT	<0.75mA / 277VAC								
		95 ~ 108%								
ľ	OVER CURRENT	Constant current limiting, recovers automatically after fault condition is removed								
	SHORT CIRCUIT	Constant current limiting, recovers automatically after fault condition is removed  Constant current limiting, recovers automatically after fault condition is removed								
PROTECTION	SHOKT CIKCOTT	14 ~ 17V	18 ~ 21V	23 ~ 27V	28 ~ 34V	34 ~ 38V	41 ~ 46V	47 ~ 53V	54 ~ 63V	59 ~ 65V
INOTEOTION	OVER VOLTAGE						11 101		01 001	00 001
	OVER TEMPERATURE Note.9	Shut down o/p voltage with auto-recovery or re-power on to recovery  Shut down o/p voltage, recovers automatically after temperature goes down								
	WORKING TEMP.		• •			s TEMPERATU				
	MAX. CASE TEMP.	Tcase= +80°C	•	CTOICI TO OO	II OI LOND V	J I LIWIT LITTATIO	TIL SCOTION)			
	WORKING HUMIDITY		non-condensir	na						
ENVIRONMENT	STORAGE TEMP HUMIDITY	-40 ~ +80°C.		19						
	TEMP. COEFFICIENT	±0.03%/°C (0								
	VIBRATION			le neriod for	72min each al	ong X Y 7 avoi	2			
	SAFETY STANDARDS Note.8	10 ~ 500Hz, 5G 12min./1cycle, period for 72min. each along X, Y, Z axes  UL8750(type"HL"), CSA C22.2 No. 250.0-08, BS EN/EN 61347-1, BS EN/EN 61347-2-13, AS/NZS 61347-1(except for AB-type), AS/NZS 61347-2-13(except for AB-type) independent; GB19510.1, GB19510.14, IP65 or IP67, J61347-1, J61347-2-13(except for D-type), BIS IS15885( for 12B,24B,36A,54A only), EAC TP TC 004, KC61347-1, KC61347-2-13(except for D-type) approved								
SAFETY &	WITHSTAND VOLTAGE	I/P-O/P:3.75KVAC I/P-FG:2KVAC O/P-FG:1.5KVAC								
EMC	ISOLATION RESISTANCE									
	EMC EMISSION Note.8	I/P-O/P, I/P-FG, O/P-FG:100M Ohms / 500VDC / 25°C / 70% RH  Compliance to BS EN/EN55015, BS EN/EN55032 Class B, BS EN/EN61000-3-2 Class C (@ load ≥ 50%); BS EN/EN61000-3-3, GB/T 17743, GB17625.1, EAC TP TC 020, KSC 9815(except for D-type)								
	EMC IMMUNITY	Compliance to BS EN/EN61000-4-2,3,4,5,6,8,11, BS EN/EN61547, BS EN/EN55024, light industry level (surge immunity Line-Earth 4KV, Line-Line 2KV), EAC TP TC 020, KSC 9547 (except for D-type)								
	MTBF		nin. Telcordia S			· ·	DBK-217F (25	°C)		
	DIMENSION	220*68*38.8n		552 (2011001	<sub>/</sub> , . • / . · · · · · · ·		22111 (20	<i>-</i> 1		
	PACKING		s/14.4Kg/0.8Cl	JFT						
	1 All parameters NOT specially	0				1 105°C 5	11 11			

### NOTE

- 1. All parameters NOT specially mentioned are measured at 230VAC input, rated current and 25°C of ambient temperature.
- 2. Ripple & noise are measured at 20MHz of bandwidth by using a 12" twisted pair-wire terminated with a 0.1uf & 47uf parallel capacitor.
- 3. Tolerance: includes set up tolerance, line regulation and load regulation.
- 4. Please refer to "DRIVING METHODS OF LED MODULE".
- 5. De-rating may be needed under low input voltages. Please refer to "STATIC CHARACTERISTIC" sections for details.
- 6. Length of set up time is measured at first cold start. Turning ON/OFF the driver may lead to increase of the set up time.
- 7. The driver is considered as a component that will be operated in combination with final equipment. Since EMC performance will be affected by the complete installation, the final equipment manufacturers must re-qualify EMC Directive on the complete installation again. (as available on https://www.meanwell.com//Upload/PDF/EMI\_statement\_en.pdf)
- 8. To fulfill requirements of the latest ErP regulation for lighting fixtures, this LED driver can only be used behind a switch without permanently
- 9. For OTP which triggered at light load/no load condition, proceed AC repower on to recovery.
- 10. This series meets the typical life expectancy of >62,000 hours of operation when Tcase, particularly (tc) point (or TMP, per DLC), is about 75°C or less.
- 11. Please refer to the warranty statement on MEAN WELL's website at http://www.meanwell.com
- 12. The ambient temperature derating of 3.5°C/1000m with fanless models and of 5°C/1000m with fan models for operating altitude higher than 2000m(6500ft).
- 13. For any application note and IP water proof function installation caution, please refer our user manual before using. https://www.meanwell.com/Upload/PDF/LED\_EN.pdf
- 14. For A/AB type need to consider build in using to comply with Type HL application.
- 15. Products sourced from the Americas regions may only have the UL, CE and UKCA logos. Please contact your MEAN WELL sales for more information.
- X Product Liability Disclaimer: For detailed information, please refer to https://www.meanwell.com/serviceDisclaimer.aspx

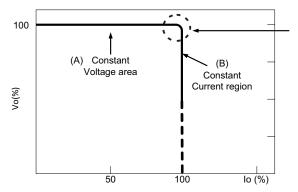
# ■ BLOCK DIAGRAM

Fosc: 100KHz



# ■ DRIVING METHODS OF LED MODULE

\*\* This series is able to work in either Constant Current mode (a direct drive way) or Constant Voltage mode (usually through additional DC/DC driver) to drive the LEDs.



Typical output current normalized by rated current (%)

In the constant current region, the highest voltage at the output of the driver depends on the configuration of the end systems.

Should there be any compatibility issues, please contact MEAN WELL.

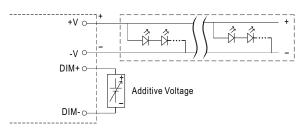


# ■ DIMMING OPERATION



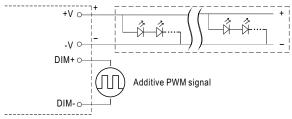
## ※ 3 in 1 dimming function (for B/AB-Type)

- $\cdot \ \, \text{Output constant current level can be adjusted by applying one of the three methodologies between DIM+ and DIM-:}$ 
  - 1 ~ 10VDC, or 10V PWM signal or resistance.
- Direct connecting to LEDs is suggested. It is not suitable to be used with additional drivers.
- Dimming source current from power supply:  $100\mu A$  (typ.)
- O Applying additive 1 ~ 10VDC



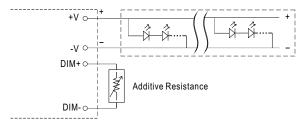
"DO NOT connect "DIM- to -V"

O Applying additive 10V PWM signal (frequency range 100Hz ~ 3KHz):

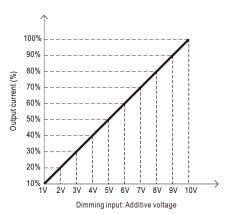


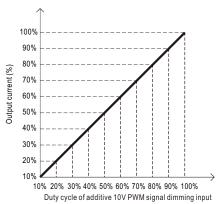
"DO NOT connect "DIM- to -V"

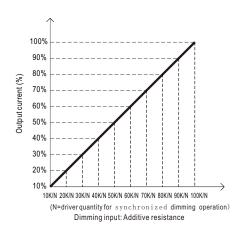
O Applying additive resistance:



"DO NOT connect "DIM- to -V"

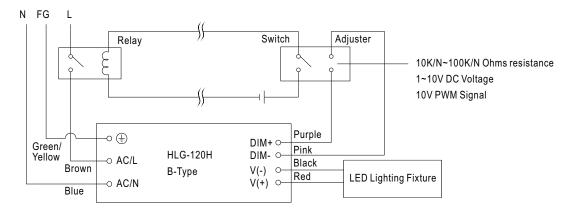








Note: In the case of turning the lighting fixture down to 0% brightness, please refer to the configuration as follow, or please contact MEAN WELL for other options.

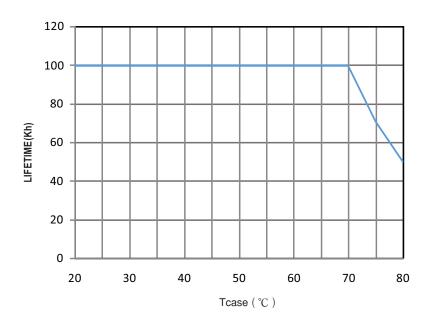


Using a switch and relay can turn ON/OFF the lighting fixture.

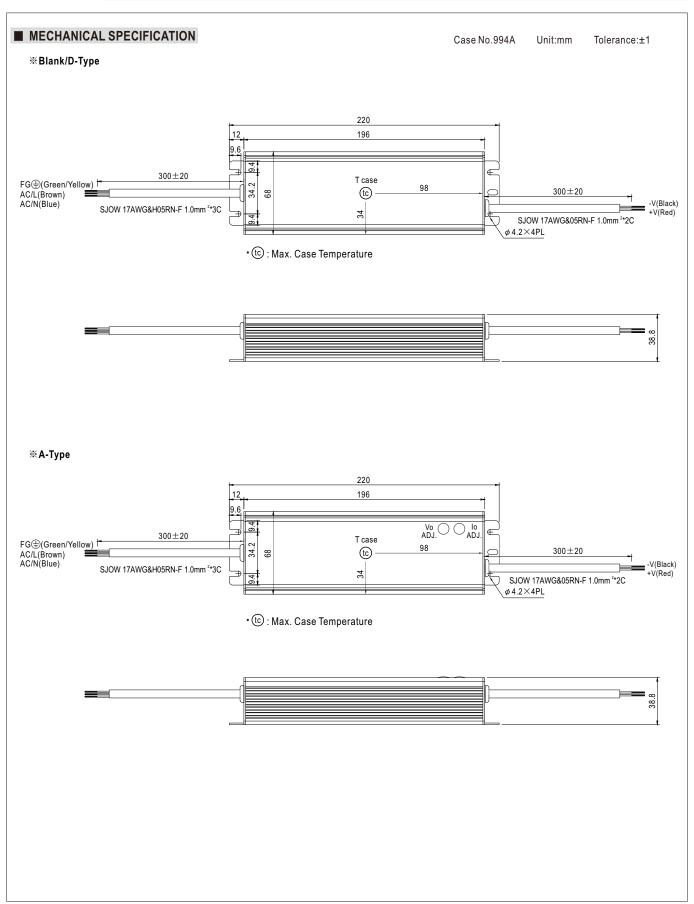


#### ■ OUTPUT LOAD vs TEMPERATURE(Note.10) 100 100 80 80 60 60 LOAD (%) LOAD (%) 40 40 20 20 (HORIZONTAL) 80 (HORIZONTAL) -40 -25 Tcase (°C) AMBIENT TEMPERATURE, Ta (°C) ■ STATIC CHARACTERISTICS ■ POWER FACTOR(PF) CHARACTERISTIC ★ Tcase at 70°C **Constant Current Mode** 100 1.00 0.98 0.96 0 94 0.92 **-**277Vac 0.90 LOAD (%) 0.88 **−**230Vac 0.86 50 **├**115Vac 0.84 0.82 0.80 0.78 100 125 145 155 165 175 180 200 230 305 50% 60% 70% 80% 90% 100% INPUT VOLTAGE (V) 60Hz (120W) LOAD \* De-rating is needed under low input voltage. ■ TOTAL HARMONIC DISTORTION (THD) **■** EFFICIENCY vs LOAD HLG-120H series possess superior working efficiency that up to 93.5% ¾ 48V Model, Tcase at 70°C can be reached in field applications. % 48V Model, Tcase at 70 $^{\circ}$ C 25 96 20 92 **EFFICIENCY (%)** 88 15 84 THD(%) 10 **►**230Vac 80 <u>►</u>115Vac 76 72 50% 60% 70% 100% 80% 90% 10% 20% 30% 40% 50% 60% 70% 80% 90% 100% LOAD LOAD

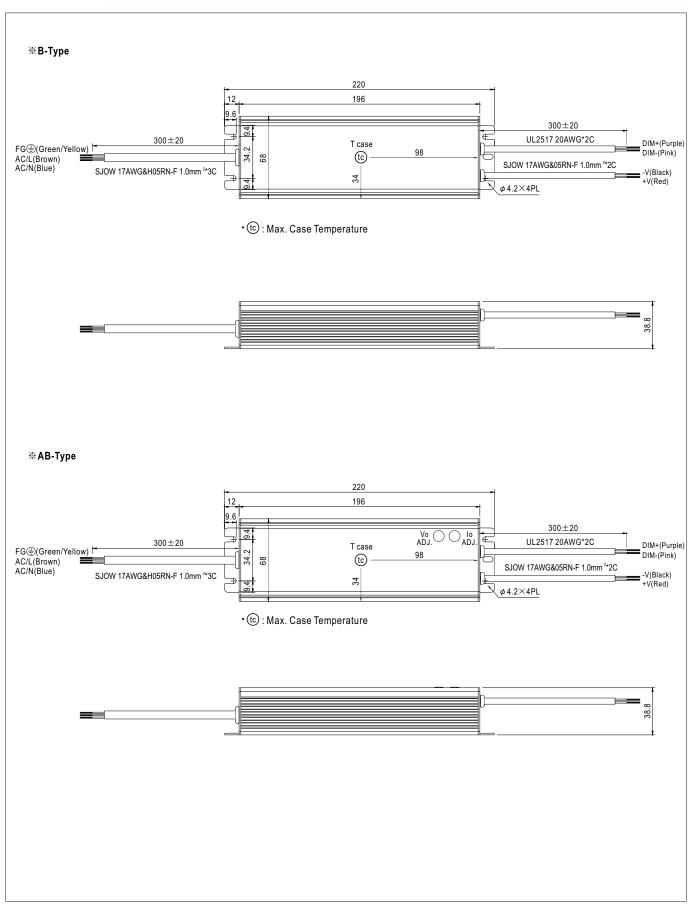
# ■ LIFE TIME









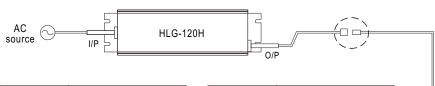




# ■ WATERPROOF CONNECTION

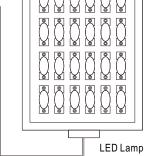
## Waterproof connector

Waterproof connector can be assembled on the output cable of HLG-120H to operate in dry/wet/damp or outdoor environment.

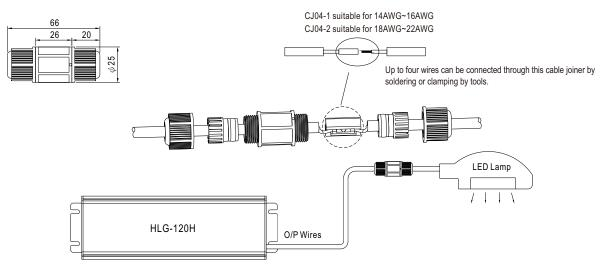


Size	Pin Configuration (Female)			
M12	000	000		
IVITZ	4-PIN	5-PIN		
	5A/PIN	5A/PIN		
Order No.	M12-04	M12-05		
Suitable Current	10A max.	10A max.		

Size	Pin Configuration (Female)		
M15	00		
IVITO	2-PIN		
	12A/PIN		
Order No.	M15-02		
Suitable Current	12A max.		

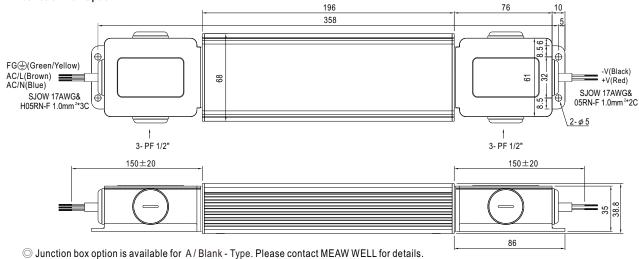


#### **X** Cable Joiner



© CJ04 cable joiner can be purchased independently for user's own assembly. MEAN WELL order No.: CJ04-1, CJ04-2.

#### **\* Junction Box Option**



## ■ INSTALLATION MANUAL

Please refer to : http://www.meanwell.com/manual.html