



























Features

- Wide input range 100~305VAC(Class I)
- Full power output at 70~100% Constant power mode operation
- Metal case with IP67, suitable for outdoor application
- LVLE(H type), Class 2(24V) power unit
- Surge protection with 6KV/4KV (10KV/6KV optional)
- 3 in 1 dimming function (Dim to off and Isolation design)
- India (EESL) version with Input Over Voltage Protection can survive input voltage stress of 440Vac for 48 hours
- Protection functions: OVP/SCP/OCP/OTP
- Comply with UL Class P
- Life time >50,000 hrs. and 5 years warranty

Applications

- · Skyscraper lighting
- · Street lighting
- · Floodlight Lighting
- Stage lighting
- · Fishing lighting
- · Horticulture lighting
- · Bay lighting
- DMX power supply
- Type HL for use in class I, Division 2

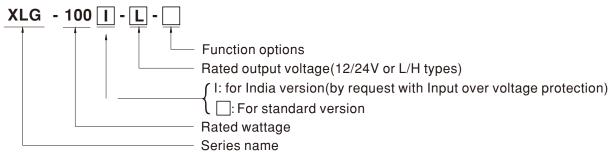
GTIN CODE

MW Search: https://www.meanwell.com/serviceGTIN.aspx

Description

XLG-100 series is a 100W LED AC/DC driver featuring the constant power mode.XLG-100 operates from 100~305VAC and offers models with different rated current ranging between 700mA and 8000mA. Thanks to the high efficiency up to 92%, with the fanless design, the entire series is able to operate for -40°C∼+90°C case temperature under free air convection. The design of metal housing and IP67 ingress protection level allows this series to fit both indoor and outdoor applications. Moreover the innovative environment-adaptive capability allows this series to reliably light on the LEDs for all kinds of application environments in almost any spots that may install LED luminaires in the world. XLG-100 series comply with the latest version of IEC61347/GB19510.1 and UL8750 international safety regulations. The output and dimming circuit are also completely in accordance with the new regulations with isolation to ensure the safety of both user and luminaire system during installation.

Model Encoding



Type	Function	Note
Blank	Io and Vo fixed. (For harsh environment)	By request
Α	lo adjustable via built-in potentiometer	In Stock
AB	Io adjustable via built-in potentiometer +3 in 1 dimming function (0~10Vdc, 10V PWM signal and resistance)	In Stock
CV	CV-type only with constant voltage function and only for 12V and 24V models, lo and Vo are fixed.	By request

Note: 1.12V and 24V models without the AB type

2.India version needs MOQ for production, please consult MEANWELL for detail



SPECIFICATION

MODEL		XLG-100□-12-□	XLG-100□-24-				
DC VOLTAGE		12V	24V				
	CONSTANT CURRENT REGION Note.2	8.4~ 12V	16.8~ 24V				
	RATED CURRENT (Default)	8A	4A				
	RATED POWER	96W	96W				
	RIPPLE & NOISE (max.) Note.3		240mVp-p				
	THI I LL G HOIDL (Max.) Hote.s						
	CURRENT ADJ RANGE	Adjustable for A-Type only (via the built-in potentiometer) 4 ~ 8A					
	VOLTAGE TOLERANCE Note.4		±2.0%				
DUTPUT	LINE REGULATION	±0.5%	±0.5%				
	LOAD REGULATION	±2%	±1%				
	SETUP, RISE TIME Note.6						
		500ms, 100ms/230VAC, 1200ms, 100ms/115VAC					
	HOLD UP TIME (Typ.)	12ms/ 230VAC 12ms/ 115VAC					
	VOLTAGE RANGE Note.5	100 ~ 305VAC 142 ~ 431VDC (Please refer to "STATIC CHARACTERISTIC" section)					
			ection)				
	FREQUENCY RANGE	47 ~ 63Hz					
	POWER FACTOR	PF≥0.97/115VAC, PF≥0.95/230VAC, PF≥0.92/277VAC@full load					
	TOTAL HARMONIC DISTORTION	THD<10%(@load≥50%/115VAC,230VAC; @load≥75%/277VAC)					
NPUT	EFFICIENCY (Typ.)	92%	92%				
	AC CURRENT	1.1A / 115VAC					
	INRUSH CURRENT(Typ.)	COLD START 50A(twidth=300µs measured at 5	0% Ipeak) at 230VAC; Per NEMA 410				
	MAX. No. of PSUs on 16A	8units (circuit breaker of type B) / 14 units (circ	uit breaker of type C) at 230VAC				
	CIRCUIT BREAKER	Carrie (or care broaker or type b) / / / armic (or c	an broaker or type of at 200 the				
	LEAKAGE CURRENT	<0.75mA / 277VAC					
	NO LOAD	No load name consumption of FW/for sta	andord varion)				
	POWER CONSUMPTION	No load power consumption <0.5W(for standard version)					
		110 ~ 160% for CV type, 95~108% for other type					
	OVER CURRENT	CV-type: Hiccup mode only; Other type: Hiccup		cally after fault condition is removed			
	SHORT CIRCUIT			•			
ROTECTION	OHORY OHOOT!	CV-type: Hiccup mode only; Other type: Hiccup or constant current limiting; Recovers automatically after fault condition is rer 13.5 ~ 18V 27 ~ 34V					
	OVER VOLTAGE	Shut down output voltage, re-power on to recover					
		320 ~ 390VAC (Shut down output voltage when the input voltage exceeds protection voltage, recovers automatically after fault of					
	INPUT OVER VOLTAGE	Can survive input voltage stress of 440Vac for 48 hours(Input over voltage only for XLG-100I series)					
	OVER TEMPERATURE	Shut down output voltage, re-power on to recover					
	WORKING TEMP. MAX. CASE TEMP.	Tcase=-40 ~ +90°C (Please refer to "OUTPUT LOAD vs TEMPERATURE" section)					
		Tcase=+90°C					
	WORKING HUMIDITY	20 ~ 95% RH non-condensing					
NVIRONMENT	STORAGE TEMP., HUMIDITY	-40 ~ +80°C, 10 ~ 95% RH					
	TEMP. COEFFICIENT	±0.03%/℃ (0 ~ 60°C)					
	VIBRATION	10 ~ 500Hz, 5G 12min./1cycle, period for 72min. each along X, Y, Z axes					
	SAFETY STANDARDS Note.7	UL8750(type"HL"), UL879, CSA C22.2 No. 250.13-12; ENEC BS EN/EN61347-1, BS EN/EN61347-2-13 independent, BS EN/EN62384; GB19510.1, GB19510.14; EAC TP TC 004; J61347-1(H29), J61347-2-13(H29), KC61347-1, KC61347-2-13, IS15885(Part2/Sec13)(for XLG-100I type only); NOM-058-SCFI-2017(except for Blank type); IP67 approved					
	WITHSTAND VOLTAGE	I/P-O/P:3.75KVAC I/P-FG:2KVAC O/P-FG:1.5KVAC					
	ISOLATION RESISTANCE	I/P-O/P, I/P-FG, O/P-FG:100M Ohms / 500VD	C / 25°C / 70% RH				
		Parameter	Standard	Test Level/Note			
		Conducted	BS EN/EN55015(CISPR15) ,GB/T 17743				
MC	EMC EMICCION	Radiated	BS EN/EN55015(CISPR15) ,GB/T 17743				
AFETY &	EMC EMISSION	Harmonic Current	BS EN/EN61000-3-2 , GB17625.1	Class C @load≥50%			
		Voltage Flicker	BS EN/EN61000-3-3				
		BS EN/EN61547	BO ENTENOTOGO-0-0	1			
		Parameter	Standard	Test Level/Note			
		ESD					
			BS EN/EN61000-4-2	Level 3, 8KV air ; Level 2, 4KV contact			
		Radiated	BS EN/EN61000-4-3	Level 3			
	EMC IMMUNITY	EFT/Burst	BS EN/EN61000-4-4	Level 3			
		Surge	BS EN/EN61000-4-5	4KV/Line-Line 6KV/Line-Earth(6K/10K option			
		Conducted	BS EN/EN61000-4-6	Level 3			
		Magnetic Field	BS EN/EN61000-4-8	Level 4			
		Voltage Dips and Interruptions	BS EN/EN61000-4-11	>95% dip 0.5 periods, 30% dip 25 periods, >95% interruptions 250 periods			
	MTBF	2782.6K hrs min. Telcordia SR-332 (Bellcore); 276.4Khrs min. MIL-HDBK-217F (25°C)			
	DIMENSION	140*63*32mm (L*W*H)					
THERS	DIMENSION		0.58Kg;24pcs /15Kg /0.85CUFT				
THERS	PACKING	, ,					

- 1. All parameters NOT specially mentioned are measured at 230VAC input, rated current and 25℃ of ambient temperature.

 2. Please refer to "DRIVING METHODS OF LED MODULE". (Except for CV-type)

 3. Ripple & noise are measured at 20MHz of bandwidth by using a 12" twisted pair-wire terminated with a 0.1uf & 47uf parallel capacitor.

 4. Tolerance: includes set up tolerance, line regulation and load regulation.

 5. De-rating may be needed under low input voltages. Please refer to "STATIC CHARACTERISTIC" sections for details.

 6. Length of set up time is measured at first cold start. Turning ON/OFF the driver may lead to increase of the set up time.

 7. Only CE/ENEC/CB is available for CV-type, XLG-1001 series without UL/CSA certificate.

 8. The driver is considered as a component that will be operated in combination with final equipment. Since EMC performance will be affected by the complete installation, the final equipment manufacturers must re-qualify EMC Directive on the complete installation again.

 (as available on https://www.meanwell.com//Upload/PDF/EMI statement_en.pdf)

 9. The ambient temperature derating of 3.5℃/1000m with fanless models and of 5℃/1000m with fan models for operating altitude higher than 2000m(6500ft).

 10. Please refer to the warranty statement on MEAN WELL's website at http://www.meanwell.com

 11. This series meets the typical life expectancy of >50,000 hours of operation when Tcase, particularly (€) point (or TMP, per DLC), is about 80℃ or less.

 12. Products sourced from the Americas regions may not have the PSE/CCC/BIS/KC logo. Please contact your MEAN WELL sales for more information.

 13. For any application note and IP water proof function installation caution, please refer our user manual before using. https://www.meanwell.com/Upload/PDF/LE/LED_EN_pdf

 14. To fulfill requirements of the latest Erp regulation for lighting fixture, this LED driver can only be used behind a switch without permanently connected to the mains.

 15. If you need the NOM (Mexico) certificate, Please contact

- X Product Liability Disclaimer : For detailed information, please refer to https://www.meanwell.com/serviceDisclaimer.aspx



SPECIFICATION

IODEL		XLG-100 🗌 -L- 🗌	XLG-100 🗆	-H- <u></u>			
	RATED CURRENT (Default)	700mA	2100mA				
	RATED POWER	100W	100W				
	CONSTANT CURRENT REGION	71 ~ 142V	27 ~ 56V				
	FULL POWER CURRENT RANGE	700~1050mA	1750~2780n	nA			
UTPUT	OPEN CIRCUIT VOLTAGE (max.)	149V 60V					
	CURRENT ADJ. RANGE	350~1050mA	875~2780m/	A			
	CURRENT RIPPLE	3.0%(@rated current)					
	CURRENT TOLERANCE	±5%					
	SET UP TIME	500ms/230VAC, 1200ms/115VAC					
	VOLTAGE RANGE Note.5	100 ~ 305VAC 142VDC ~ 431VDC					
	VOLIAGE NAME Mole.5	(Please refer to "STATIC CHARACTERISTIC" ang "DRIVING METHODS OF LED MODULE"section)					
	FREQUENCY RANGE	47 ~ 63Hz					
	POWER FACTOR (Typ.)	PF≥0.97 / 115VAC, PF≥0.95 / 230VAC, PF≥0.92 / 277VAC at full load					
	TOWERTACIOR (Typ.)	(Please refer to "Power Factor Characteristic" section)					
	TOTAL HARMONIC DISTORTION	THD< 10% (@ load ≥ 50% at 115VAC/230V	0% (@ load≥50% at 115VAC/230VAC ,@load≥75% at 277VAC)				
	TOTAL HARMONIO DIOTORTION	Please refer to "TOTAL HARMONIC DISTORTION (THD)" section					
INPUT	EFFICIENCY (Typ.)	92.5% 91%					
	AC CURRENT (Typ.)	1.1A / 115VAC 0.5A / 230VAC 0.42A / 277VAC					
	INRUSH CURRENT(Typ.)	COLD START 50A(twidth=300µs measured at 50% Ipeak) at 230VAC; Per NEMA 410					
	MAX. NO. of PSUs on 16A	8 unit(circuit breaker of type B) / 14 units(circuit breaker of type C) at 230VAC					
	CIRCUIT BREAKER	8 unit(circuit breaker of type B) / 14 units(circuit breaker of type C) at 230VAC					
	LEAKAGE CURRENT	<0.75mA / 277VAC					
	STANDBY	Standby nower consumption of EW for AD 3	Type/Dimming OFE//for standard varsion)				
	POWER CONSUMPTION	Standby power consumption <0.5W for AB-T	ype(Dillillilling OFF)(for standard version)				
-	0.455 504455	105 ~ 150%					
	OVER POWER	Hiccup mode, recovers automatically after fault condition is removed					
	SHORT CIRCUIT	Hiccup mode or Constant current limiting, re	covers automatically after fault condition is	removed			
		160 ~ 220V	66 ~ 90V				
PROTECTION	OVER VOLTAGE	Shut down output voltage, re-power on to recover					
		320 ~ 390VAC (Shut down output voltage when the input voltage exceeds protection voltage, recovers automatically after fault condition is rer					
	INPUT OVER VOLTAGE	Can survive input voltage stress of 440Vac for 48 hours(Input over voltage only for XLG-100I series)					
	OVER TEMPERATURE	Shut down output voltage, re-power on to recover					
	WORKING TEMP.	Tcase=-40 ~ +90°C (Please refer to "OUTPU"	T LOAD vs TEMPERATURE" section)				
	MAX. CASE TEMP.	Tcase=+90°C					
	WORKING HUMIDITY	20 ~ 95% RH non-condensing					
NVIRONMENT	STORAGE TEMP., HUMIDITY	-40 ~ +80°C, 10 ~ 95% RH non-condensing					
	TEMP. COEFFICIENT	±0.03%/°C (0~60°C)					
	VIBRATION	10 ~ 500Hz, 5G 12min./1cycle, period for 72	2min, each along X, Y, Z axes				
			<u> </u>	1347-2-13 independent BS EN/EN62384			
	SAFETY STANDARDS Note.7	UL8750(type"HL"), CSA C22.2 No. 250.13-12; ENEC BS EN/EN61347-1, BS EN/EN61347-2-13 independent, BS EN/EN62384; GB19510.1, GB19510.14; EAC TP TC 004; J61347-1 (H29), J61347-2-13 (H29), KC61347-1, KC61347-2-13,					
	OAI ETT OTANDARDO NOIE.	IS15885(Part2/Sec13)(for XLG-100I type only);NOM-058-SCFI-2017(except for Blank type); IP67 approved					
	WITHSTAND VOLTAGE	I/P-O/P:3.75KVAC I/P-FG:2KVAC O/P-FG:1.5KVAC					
SAFETY &	ISOLATION RESISTANCE	I/P-O/P. I/P-FG. O/P-FG:100M Ohms / 500VDC / 25°C / 70% RH					
EMC		Parameter	Standard	Test Level/Note			
		Conducted	BS EN/EN55015(CISPR15) ,GB/T 17				
	ENO EMIOCIONI	Radiated	BS EN/EN55015(CISPR15) ,GB/T 17				
	EMC EMISSION	Harmonic Current	BS EN/EN61000-3-2 ,GB17625.1	Class C @load≥50%			
			BS EN/EN61000-3-2 ,GB17625.1	Class C @10ad≥50%			
		Voltage Flicker	DO EN/ENO 1000-3-3				
	EMC IMMUNITY	BS EN/EN61547	Standard	Took Love I/Ne to			
		Parameter	Standard	Test Level/Note			
		ESD	BS EN/EN61000-4-2	Level 3, 8KV air ; Level 2, 4KV contact			
		Radiated	BS EN/EN61000-4-3	Level 3			
		EFT/Burst	BS EN/EN61000-4-4	Level 3			
		Surge	BS EN/EN61000-4-5	4KV/Line-Line 6KV/Line-Earth(6K/10K option			
		Conducted	BS EN/EN61000-4-6	Level 3			
		Magnetic Field	BS EN/EN61000-4-8	Level 4			
		Voltage Dips and Interruptions	BS EN/EN61000-4-11	>95% dip 0.5 periods, 30% dip 25 periods,			
		Totago Dipo ana interruptione	55 217 217 1000 4 11	>95% interruptions 250 periods			
	MTBF	2782.6K hrs min. Telcordia SR-332 (Bellcore); 276.4Khrs min. MIL-HDBK-217F (25°C)					
OTHERS	DIMENSION	140*63*32mm (L*W*H)					
•	PACKING	0.58Kg;24pcs /15Kg /0.85CUFT					
IOTE	1. All parameters NOT specially	mentioned are measured at 230VAC input rai	ted current and 25°C of ambient temperature	ð.			
ОТЕ	2. Please refer to "DRIVING ME	mentioned are measured at 230VAC input, ra THODS OF LED MODULE". at 20MHz of bandwidth by using a 12" twisted	·				

- 5. De-rating may be needed under low input voltages. Please refer to "STATIC CHARACTERISTIC" sections for details.

 6. Length of set up time is measured at first cold start. Turning ON/OFF the driver may lead to increase of the set up time.

 7. XLG-1001 series without UL/CSA certificate.

 8. The driver is considered as a component that will be operated in combination with final equipment. Since EMC performance will be affected by the complete installation, the final equipment manufacturers must re-qualify EMC Directive on the complete installation again.

 (as available on https://www.meanwell.com//Upload/PDF/EMI_statement_en_pdf)

 9. The ambient temperature derating of 3.5°C/1000m with fanless models and of 5°C/1000m with fan models for operating altitude higher than 2000m(6500ft).

 10. Please refer to the warranty statement on MEAN WELL's website at http://www.meanwell.com

 11. This series meets the typical life expectancy of >50,000 hours of operation when Tcase, particularly (c) point (or TMP, per DLC), is about 80°C or less.

 12. Products sourced from the Americas regions may not have the PSE/CCC/BIS/KC logo. Please contact your MEAN WELL sales for more information.

 13. For any application note and IP water proof function installation caution, please refer our user manual before using. https://www.meanwell.com/Upload/PDF/LED_EN_pdf

 14. To fulfill requirements of the latest ErP regulation for lighting fixture, this LED driver can only be used behind a switch without permanently connected to the mains.

 15. If you need the NOM (Mexico) certificate, Please contact MEAN WELL sales representative for details.

 16. For A/AB type need to consider build in using to comply with Type HL application.

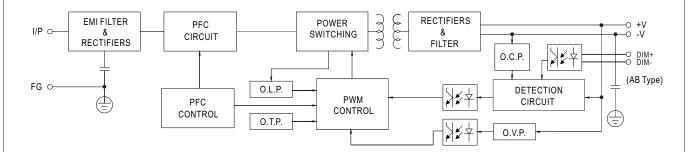
 8. Product Liability Disclaimer: For detailed information, please refer to https://www.meanwell.com/pleaser.com

- X Product Liability Disclaimer : For detailed information, please refer to https://www.meanwell.com/serviceDisclaimer.aspx



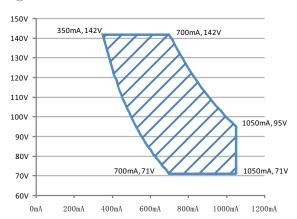
■ BLOCK DIAGRAM

PFC fosc: 50~120KHz PWM fosc: 60~130KHz

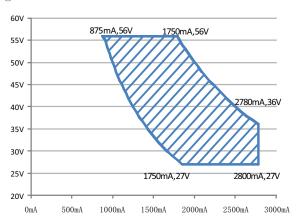


■ DRIVING METHODS OF LED MODULE

% I-V Operating Area

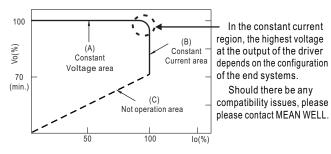


Recommend Performance Region



Recommend Performance Region

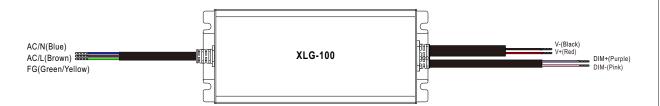
** This series is able to work in either Constant Current mode (a direct drive way) or Constant Voltage mode (usually through additional DC/DC driver) to drive the LEDs, except for CV-type.



Typical output current normalized by rated current (%)

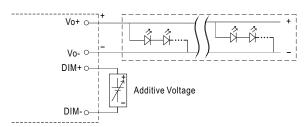


■ DIMMING OPERATION



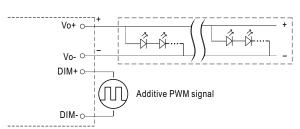
※ 3 in 1 dimming function (for AB-Type)

- Output constant current level can be adjusted by applying one of the three methodologies between DIM+ and DIM-:
 0 ~ 10VDC, or 10V PWM signal or resistance.
- Direct connecting to LEDs is suggested. It is not suitable to be used with additional drivers.
- Dimming source current from power supply: 100 μ A (typ.)



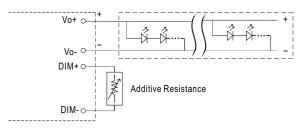
"DO NOT connect "DIM- to Vo-"

Applying additive 10V PWM signal (frequency range 100Hz ~ 3KHz):

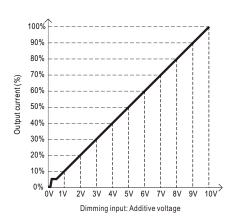


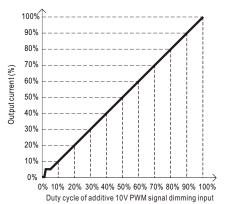
"DO NOT connect "DIM- to Vo-"

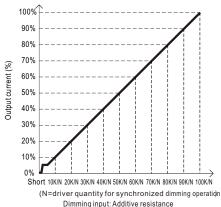
Applying additive resistance:



"DO NOT connect "DIM- to Vo-"





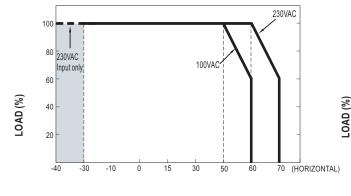


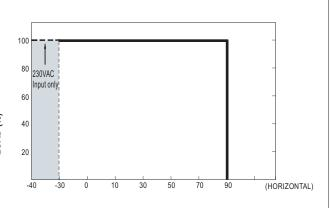
Note: 1. Min. dimming level is about 8% and the output current is not defined when 0% I out <8%.

2. The output current could drop down to 0% when dimming input is about 0kΩ or 0Vdc, or 10V PWM signal with 0% duty cycle.



■ OUTPUT LOAD vs TEMPERATURE





AMBIENT TEMPERATURE, Ta (°C)

Tcase (°C)

If XLG-100 operates in Constant Current mode with the rated current the maximum workable Ta is $60\,^{\circ}\mathrm{C}$ (Typ. 230VAC) or $50\,^{\circ}\mathrm{C}$ (Typ.100VAC). Below 110VAC@-30°C may has restart situation within 5s after power-on.

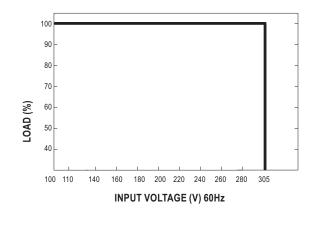
■ STATIC CHARACTERISTIC

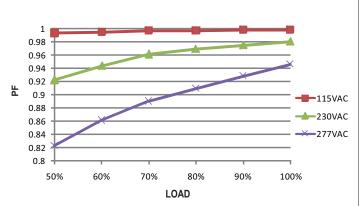
■ POWER FACTOR (PF) CHARACTERISTIC

※ Tcase at 75°

C

Constant Current Mode



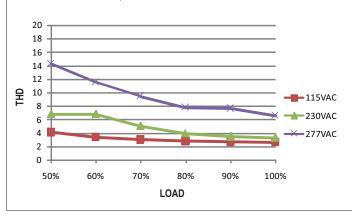


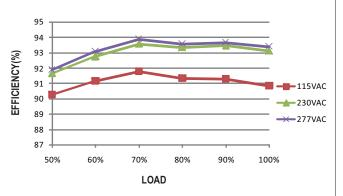
■ TOTAL HARMONIC DISTORTION (THD)

■ EFFICIENCY vs LOAD

※ XLG-100-L Model, Tcase at 75℃

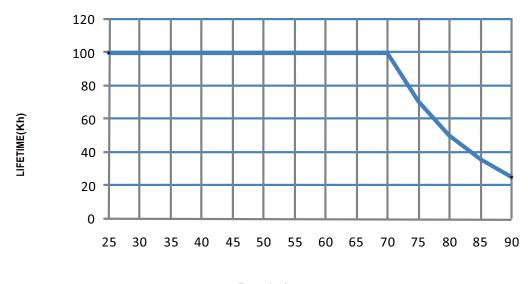
XLG-100 series possess superior working efficiency that up to 92.5% can be reached in field applications. ※ XLG-100-L Model. Tcase at 75°C





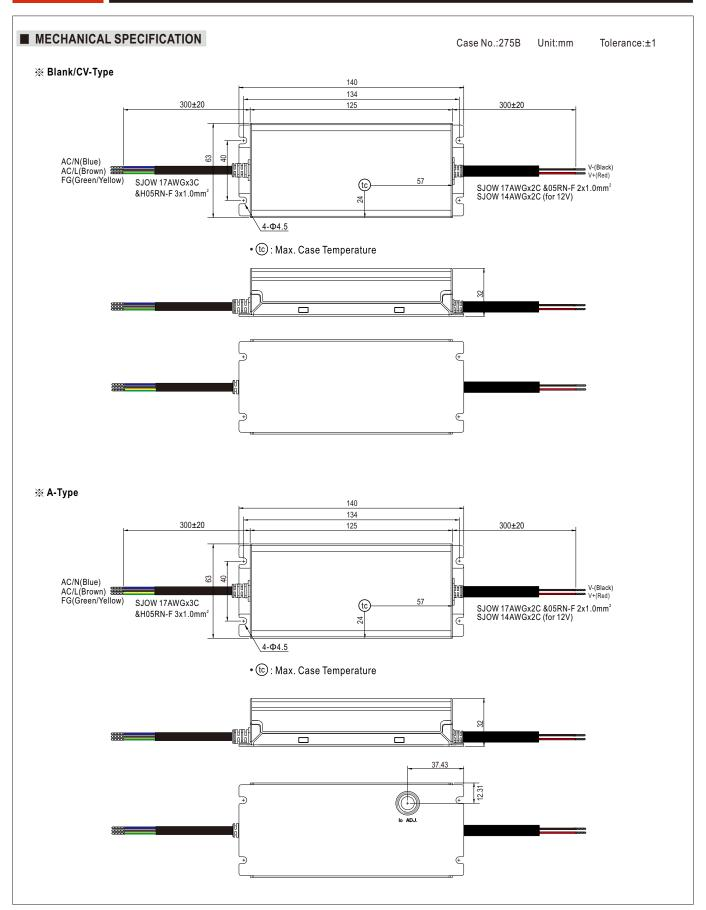


■ LIFE TIME



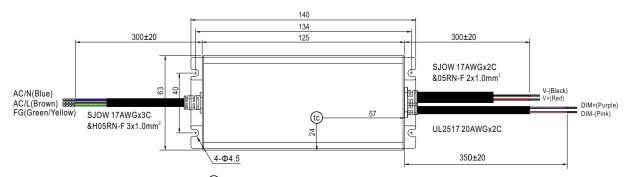
Tcase (°€)



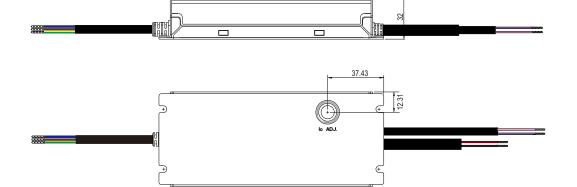




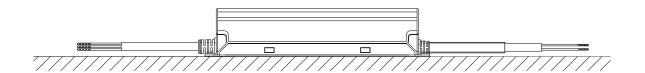
※ AB-Type



• tc : Max. Case Temperature



■ Recommend Mounting Direction



■ INSTALLATION MANUAL

Please refer to : http://www.meanwell.com/manual.html